

Process of developing e-content

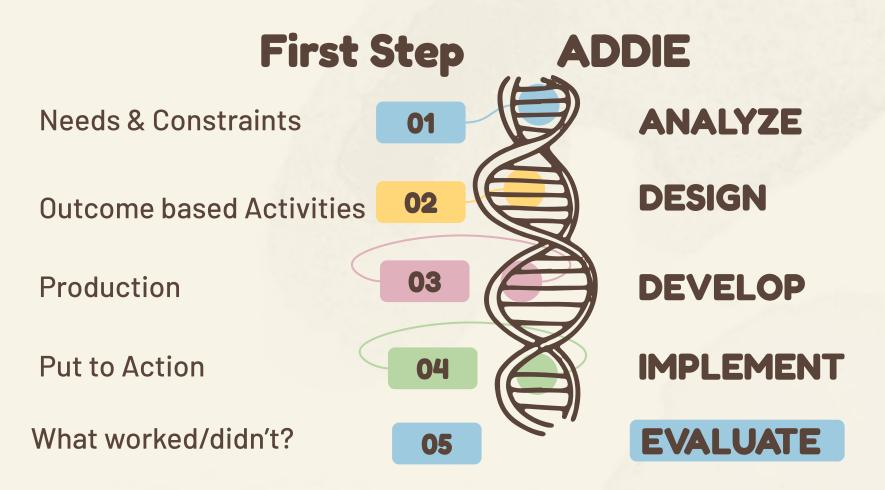


For STEM



Dr. Ajita Deshmukh MIT-ADT University





Let's go stepwise! ADDIE


ANALYZE

DESIGN

DEVELOP

IMPLEMENT

EVALUATE



Needs & Constraints

Outcome based Activities

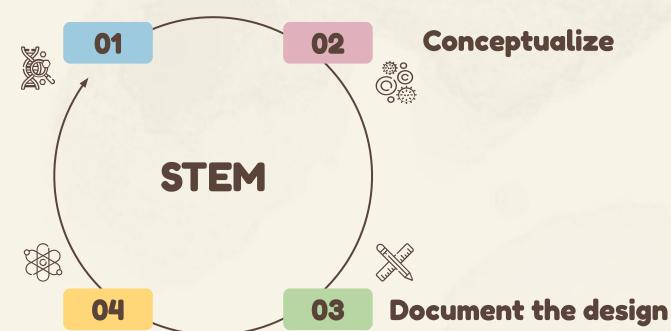
Production

Put to Action

What worked/didn't?

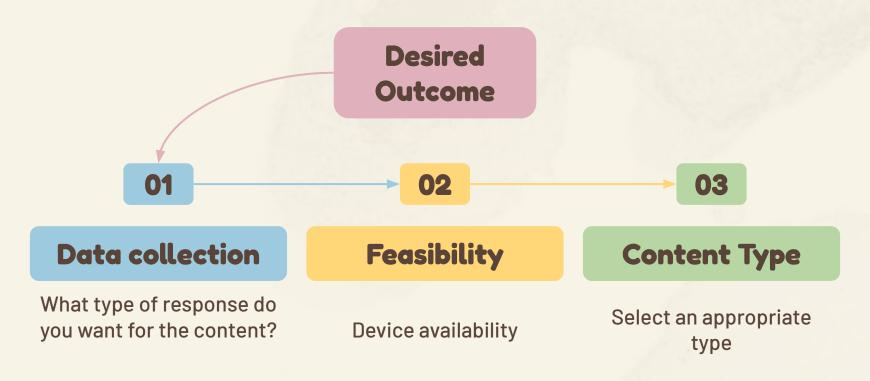
Getting into the process

Objectives & outcomes

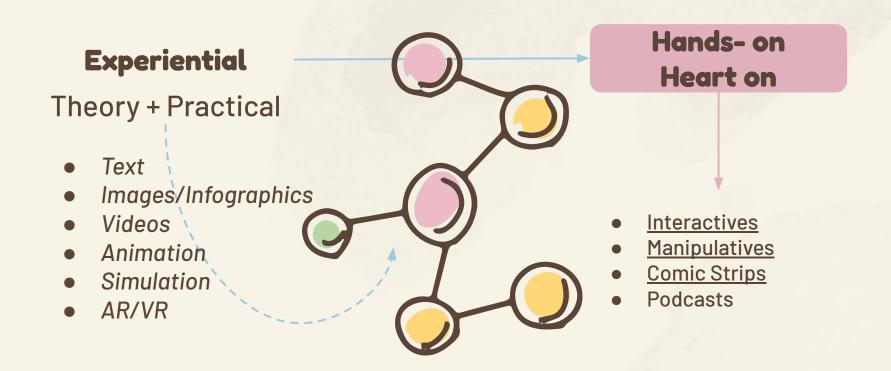


Develop & Cultivate

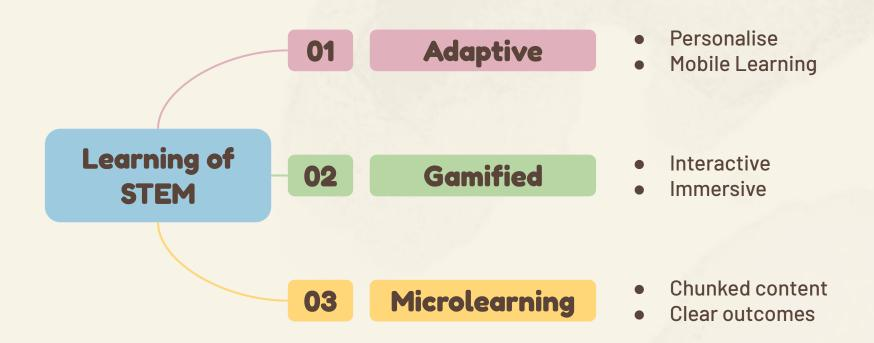
Mapping the STEM e-content



E-content in STEM



What do students want?



Mapping STEM content- examples









Definition/				
Law/				
Short text				

	Desired Outcome	Data collection	Type of e-content
	Student should read	Via LMS- school computer lab	H5p- interactive/ Doodle video/
	Student should be able to phrase the definition	PC, internet	Drag and drop correct words mark the words
	Should be able to recite	Mobile phone only	Audio msg

Mapping STEM content- examples









_		

Desired Type of Data collection Outcome e-content information about Via LMS-school H5p-interactive/ crosswords computer lab parts Image hotspot, Label the diagram PC, internet Drag and drop Draw / Jigsaw Draw/ Apply puzzle

Mapping STEM content- examples









Science
Practical
application

Desired Outcome	Data collection	Type of e-content
Practical skill		Demonstration + practical at home
Application	Physical or virtual	Project
Create		Toy making/ Stop motion video

Popular STEM content formats





Podcasts

- Stories
- Interviews
- Experiences



02

Comic books

Creative writing



03

Gifs/Stickers

- Micro learning
- Creative Expression



04

Games

- Challenge
- Concept building



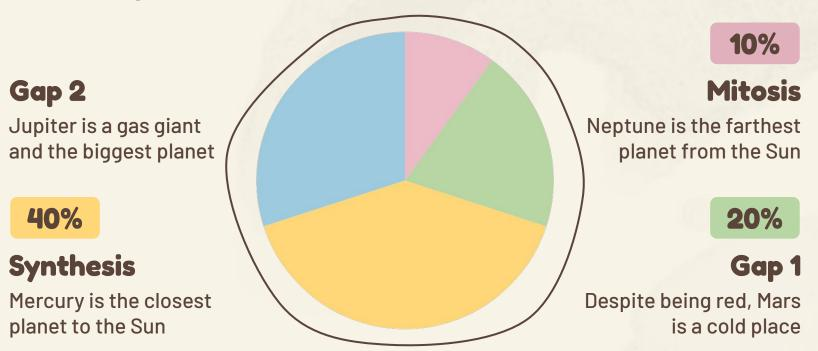




Science = curiosity + open-mindedness, + learning from failures.

Dr. Ajita Deshmukh

Popular STEM content formats

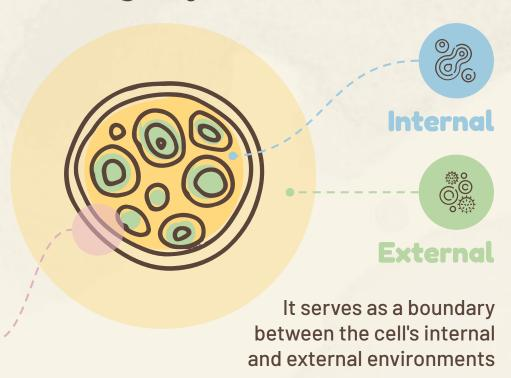


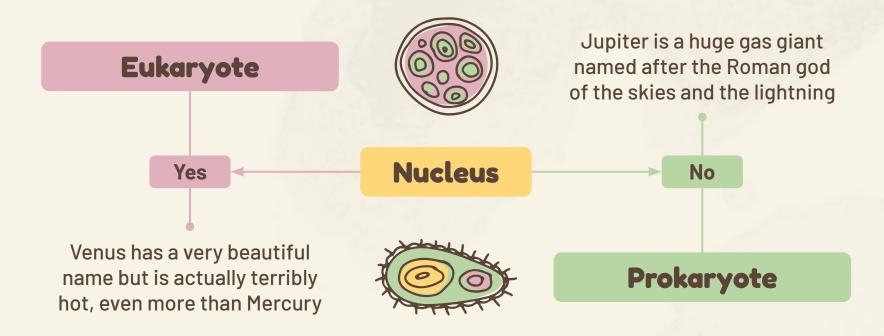
Follow the link in the graph to modify its data and then paste the new one here. For more info, click here

Cells are considered the basic units of life

All cells are surrounded by a structure called

The cell membrane



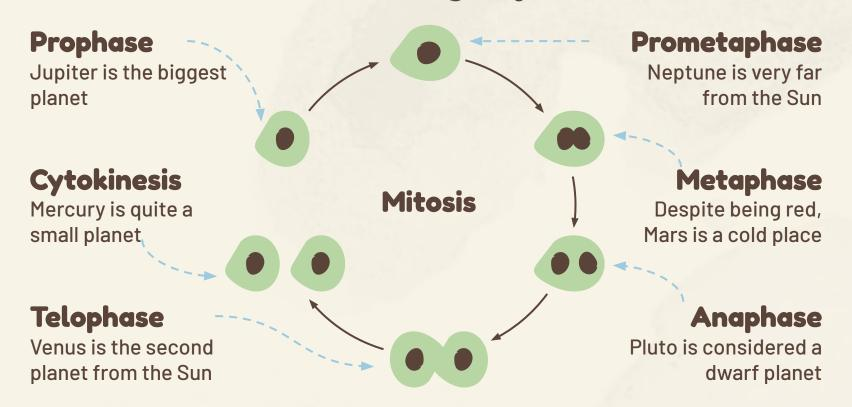


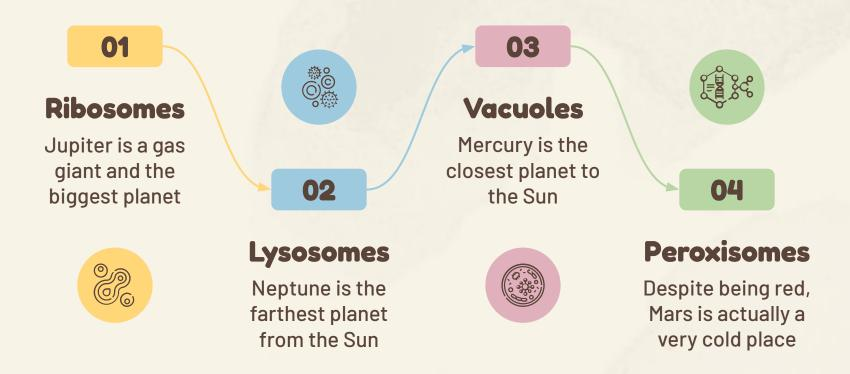
Mitosis
4 stages
Somatic cells
Cellular proliferation
2 diploid cells
New cells
Similar basic steps
Single parent cell

02

Meiosis

- 8 stages
- Germ cells
- Reproduction
- 4 haploid cells





01

Matrix

Jupiter is a gas giant and the biggest planet


03

Membrane

Mercury is the closest planet to the Sun

Mitochondria





02

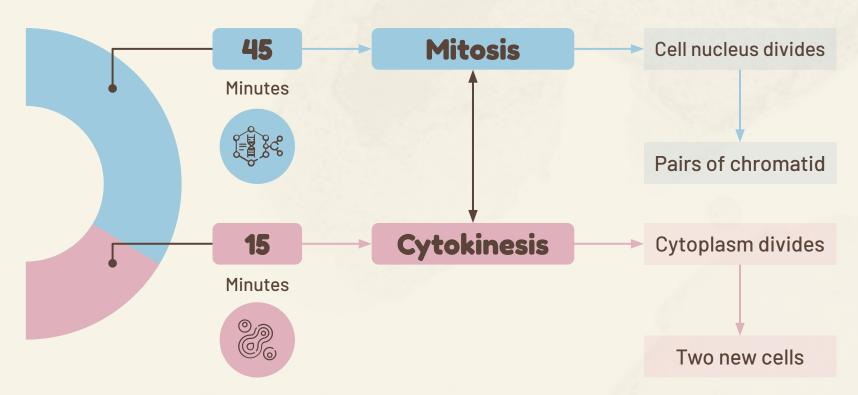
Granules

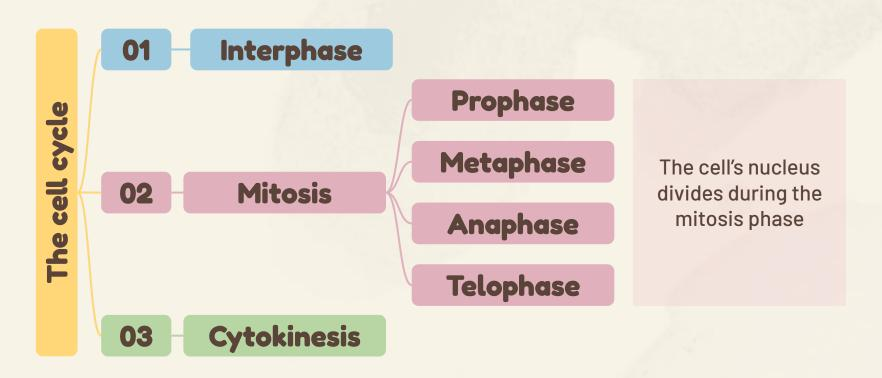
Neptune is the farthest planet from the Sun

04

DNA

Despite being red, Mars is a cold place





STEM content

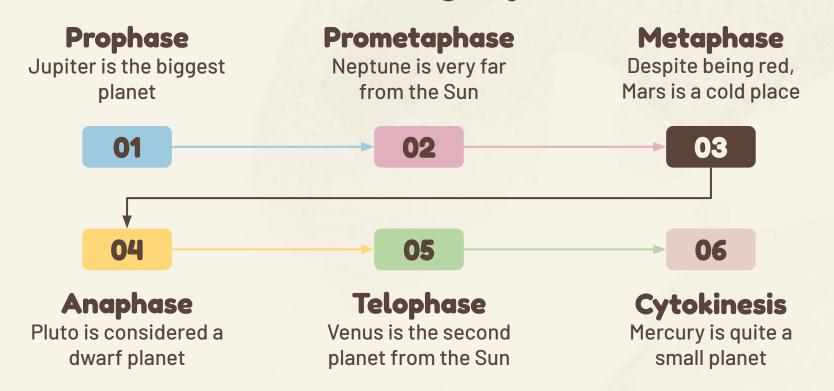


Text

- Videos
 Neptune is very far
 from the Sun
- CytoplasmDespite being red,Mars is a cold place
- VacuolePluto is considered a dwarf planet

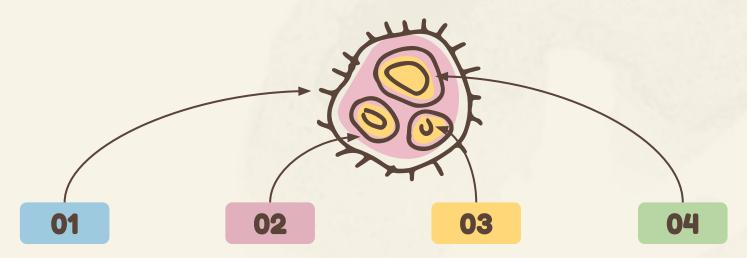
- Venus is the second planet from the Sun
- Cell wall
 Mercury is quite a small planet

		Prophase	Metaphase	Anaphase
() () () () () () () () () ()	Somatic	Venus has a beautiful name	Mercury is the smallest planet	Earth is where we all live on
	Stem	Saturn is a gas giant with rings	Jupiter is the biggest planet	Neptune is very far from the Sun
HA HY O	Embryonic	Ceres is located in the asteroid belt	Pluto is now a dwarf planet	Despite being red, Mars is cold





Follow the link in the graph to modify its data and then paste the new one here. For more info, click here



Membrane

Mercury is the closest planet to the Sun

Matrix

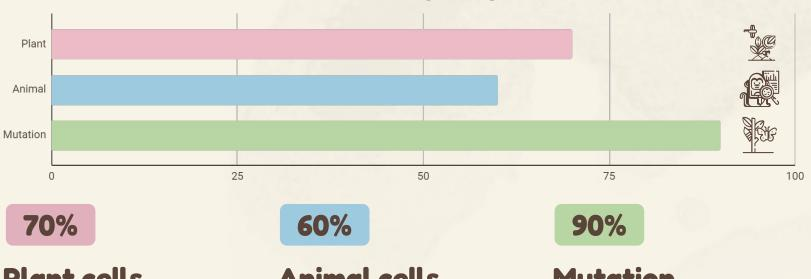
Jupiter is a gas giant and the biggest planet

Granules

Neptune is the farthest planet from the Sun

DNA

Despite being red, Mars is actually a very cold place



Plant cells

Mercury is the closest planet to the Sun

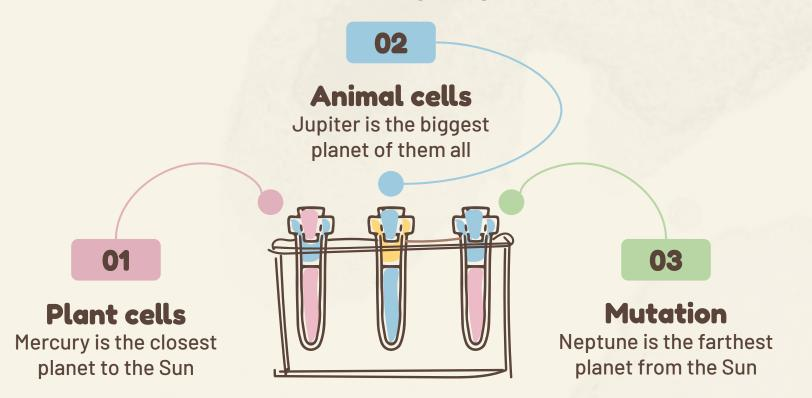
Animal cells

Jupiter is the biggest planet in the Solar System

Mutation

Neptune is the farthest planet from the Sun

Follow the link in the graph to modify its data and then paste the new one here. For more info, click here



8 stages

Jupiter is the biggest planet of them all

Meiosis

Mercury is the closest planet to the Sun

Reproduction


Neptune is the farthest planet from the Sun

Germ cells

Saturn is composed of hydrogen and helium

4 haploid cells

Despite being red, Mars is a very cold planet



NucleusJupiter is the biggest planet

- Neptune is very far away from us
- CytoplasmDespite being red,Mars is a cold place

Infographics

You can add and edit some infographics to your presentation to present your data in a visual way.

- Choose your favourite infographic and insert it in your presentation using Ctrl C
 + Ctrl V or Cmd C + Cmd V in Mac.
- Select one of the parts and ungroup it by right-clicking and choosing "Ungroup".
- Change the color by clicking on the paint bucket.
- Then resize the element by clicking and dragging one of the square-shaped points of its bounding box (the cursor should look like a double-headed arrow).
 Remember to hold Shift while dragging to keep the proportions.
- Group the elements again by selecting them, right-clicking and choosing "Group".
- Repeat the steps above with the other parts and when you're done editing, copy the end result and paste it into your presentation.
- Remember to choose the "**Keep source formatting**" option so that it keeps the design. For more info, please visit **our blog**.

